## **KiboCUBE Academy**

Live Session #1-2

## CubeSat Launch and Operation

Hokkaido University Division of Mechanical and Aerospace Engineering Associate Professor Dr. Yuji Sakamoto

This lecture is NOT specifically about KiboCUBE and covers GENERAL engineering topics of space development and utilization for CubeSats. The specific information and requirements for applying to KiboCUBE can be found at: <u>https://www.unoosa.org/oosa/en/ourwork/psa/hsti/kibocube.html</u>





### Lecturer Introduction



### Yuji Sakamoto, Dr.

#### **Position:**

- 2006 Assistant Professor (-2015), Associate Professor (2015-) Department of Aerospace Engineering, Tohoku University
- 2021 Associate Professor

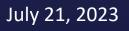
Division of Mechanical and Space Engineering, Hokkaido University

#### **Research Topics:**

Design, Assembly, and Evaluation of Micro and Nano Satellites Satellite Operation and Ground Station Management TU = Tohoku University
HU = Hokkaido University
DOST = Department of Science and Technology, Philippines
UPD = University of the Philippines Diliman



- 1. Introduction to Satellite Operations
- 2. Satellite Orbit and Mission Lifetime
- 3. Communication System
- 4. Ground Station + Virtual Tour 1: Operation Rooms
- 5. Launch and First Contact
- 6. Mission Operations + Virtual Tour 2: Command Upload in Real Operation
- 7. Conclusion











## **1. Introduction to Satellite Operations**

July 21, 2023

**KiboCUBE** Academy

4

### 1. Introduction to Satellite Operations


# What do you need to think about for the operation of YOUR satellite?

**KiboCUBE** Academy



C JAXA


- Satellites rotate around the Earth, about **14 to 16 times** per day in Low Earth Orbit (LEO)
- About 10 to 12 minutes per contact from a single ground station, and about 4 passes per day
  - => data communication time will be **total of 40 to 48 minutes** per day
- Satellite operations send commands to satellite from ground stations and receive telemetries from satellites
- **BEFORE** the communication, we need to prepare the **daily mission scenario** and the **detailed procedure** of mission tasks.



Satellite

**Ground Station** 

- Satellites cannot be repaired in orbit after the launch
- We can only communicate with them to conduct planned missions, solve unexpected problems
- Variations of operation scenarios and procedures need to be considered and tested BEFORE the completion of satellite development.



2U CubeSat RAIKO

- => this is strongly relating to **software concept and design**
- => operations are not only a matter of communication.
  This is relating to other subsystems (C&DH, ADCS, power,
  thermal, ...)



Satellite Operators





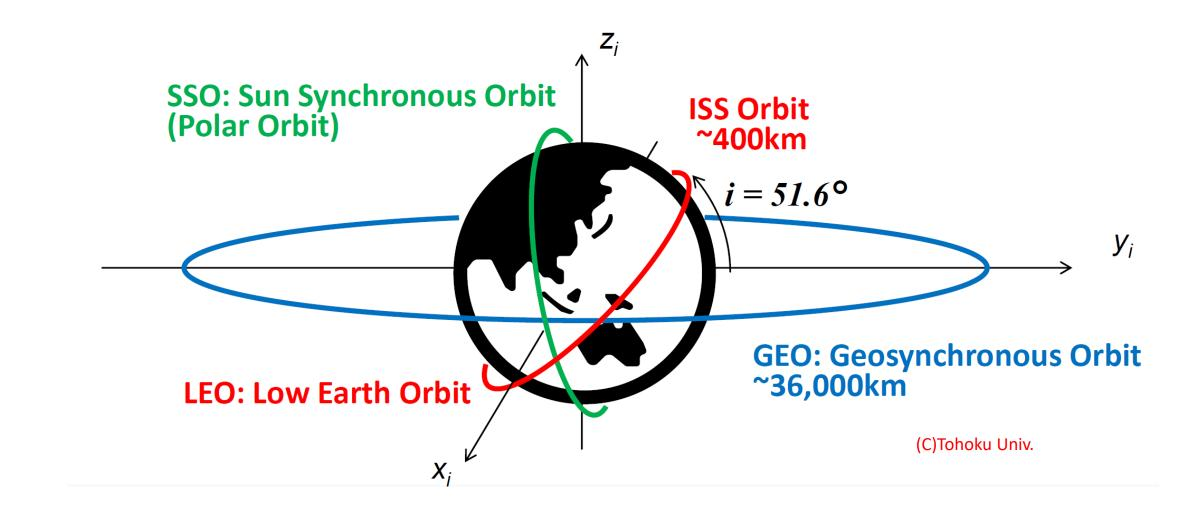


July 21, 2023

**KiboCUBE** Academy

8

Type of Satellite Orbits

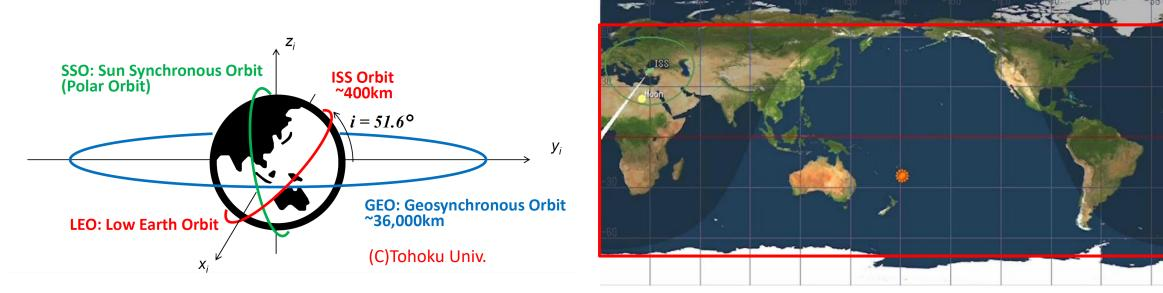




Orbit of International Space Station (ISS)

- ISS orbit (400km, 51.6 deg)
- Regions around Arctic and Antarctica cannot be observed
- Solar angle to orbit is changing every day
  - => affects daily observation timing to specific locations



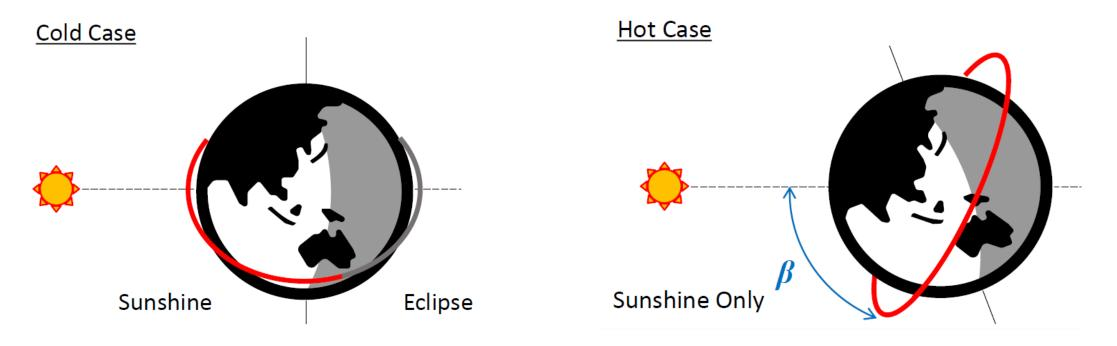


#### Spheresoft



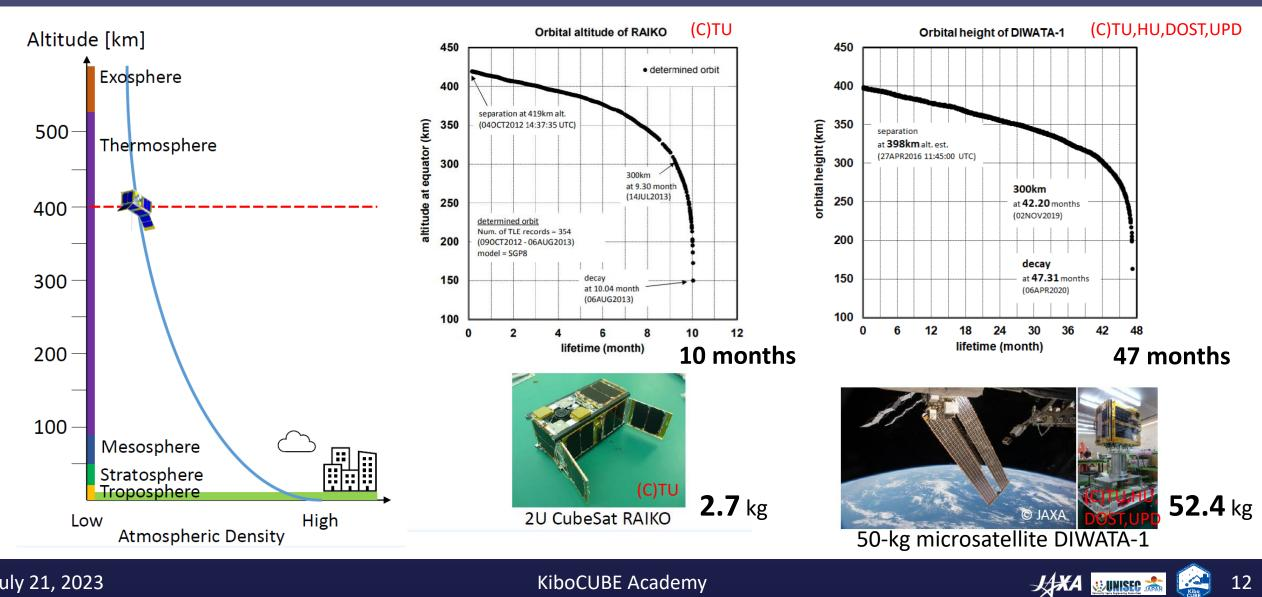
#### Influence of the Eclipse

- For ISS released satellites, all sunshine phase continues for a few days around summer and winter
- Solar angle to orbit (= beta angle) can be more than 70 degrees.
- 0 deg in Cold Case can be increased to 40 or 50 degrees in Hot Case





### Atmospheric Drag



July 21, 2023

**KiboCUBE** Academy







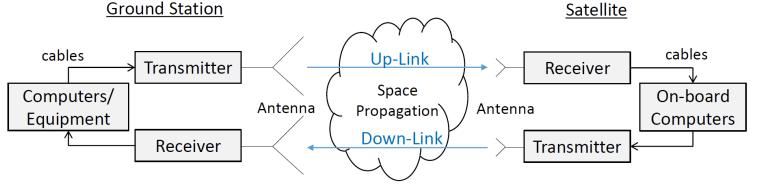
July 21, 2023

**KiboCUBE** Academy

13

#### Introduction to Communication System

- Communication system is required for:
- upload commands
- download house-keeping data and mission data
- Typical frequencies:
- VHF (around 144 MHz, amateur radio)
- UHF (around 435 MHz, amateur radio)
- S-band (around 2 GHz)
- X-band (around 8 GHz)






Typical CubeSat RF Transmitter and Receiver © Addnics corp.



#### Deployable Antenna

- · Lower frequency bands require longer antennas.
- Typical frequencies: **UHF** (around 144MHz) and **VHF** (around 435MHz)
- Merit: reasonable prices for the setup of amateur radio ground station
- Data rate can be slow (1.2kbps, 9.6kbps, 38.4kbps, etc.)
  - limited assigned band width
- Folded antennas must be automatically deployed for communications



XI-IV © University of Tokyo





#### Patch Antenna

- S-band (2GHz) and X-band (8GHz) will be used for high-speed data communications
  - example, 2Mbps (0.5W out) by S-band, 20Mbps (1.0W out) and more by X-band
  - wide assigned bandwidth especially for X-band
- Demerit: ground station cost (large parabola antenna system)
- No deployment mechanism required => low risk of communication failure



assembly



(C) Tohoku Univ.

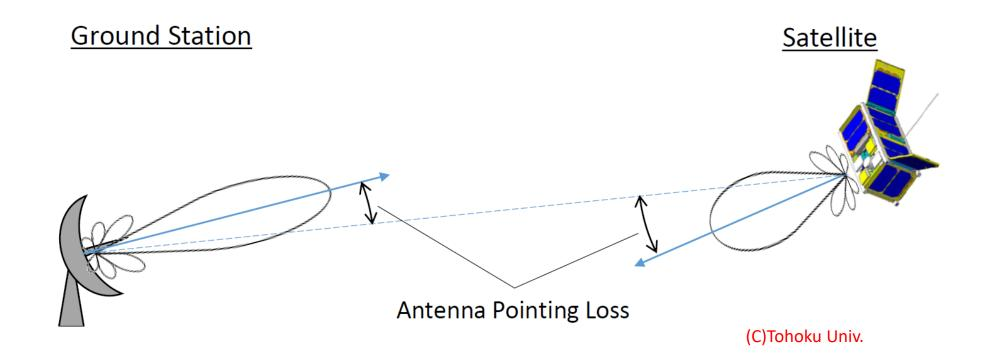
patch antennas with covers (for GPS and S-band uplink)





#### High Gain Antenna

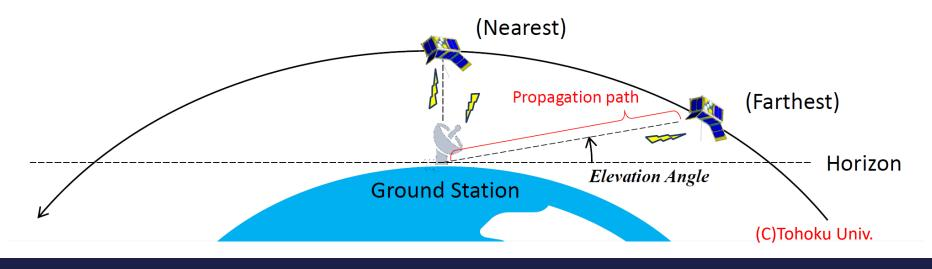
- High gain antennas require pointing control to satellite or ground station
- Narrow beam width can achieve higher gain
- Power resource is required for both transmission amp and attitude control components





#### Link Budget Design

- Specs of communication system can be designed by link budget analysis. Acceptable data rate (10kbps, 100kbps, 1Mbps, etc.) can be calculated by the balance of hardware specs.
- 1. Hardware specs of **both satellite and ground station**: **antenna** (size and gain), **transmitter** (output power), **receiver** (minimum input signal levels)
- 2. Data modulation: modulation type (FSK, BPSK, QPSK, etc.)
- 3. Orbit: distance at nearest and farthest (satellites around horizon)









July 21, 2023

### Types of Ground Stations

- Ground station antenna must be controlled to point toward the satellite during observation chance
- Future satellite position can be calculated
- Satellite orbits at reference times are available in the Two Line Element (TLE) format, which are distributed by celestrak.com etc.



Yagi-Antenna for VHF-band

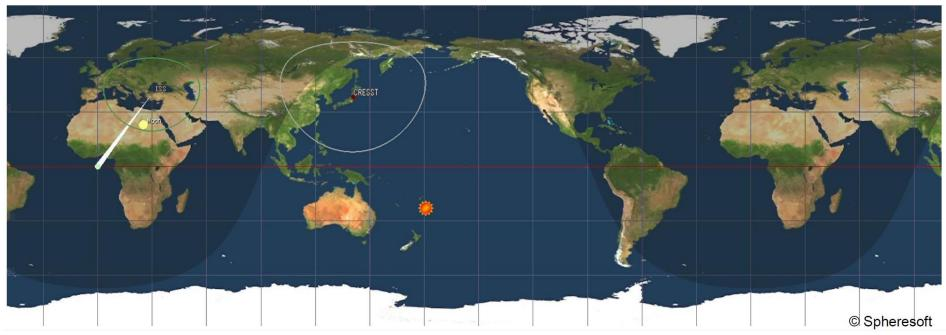


Dish-Antenna for S-Band



#### Geographical Position for the Ground Station

- The **latitude** of CubeSats deployed from the ISS is between about **+-51.6 degrees**. Their ground stations need to be located in that region.
- Multiple ground stations for telemetry downlink can be prepared around the world to increase the amount of mission data (accepted countries are defined by ITU applications except for amateur radio satellites)



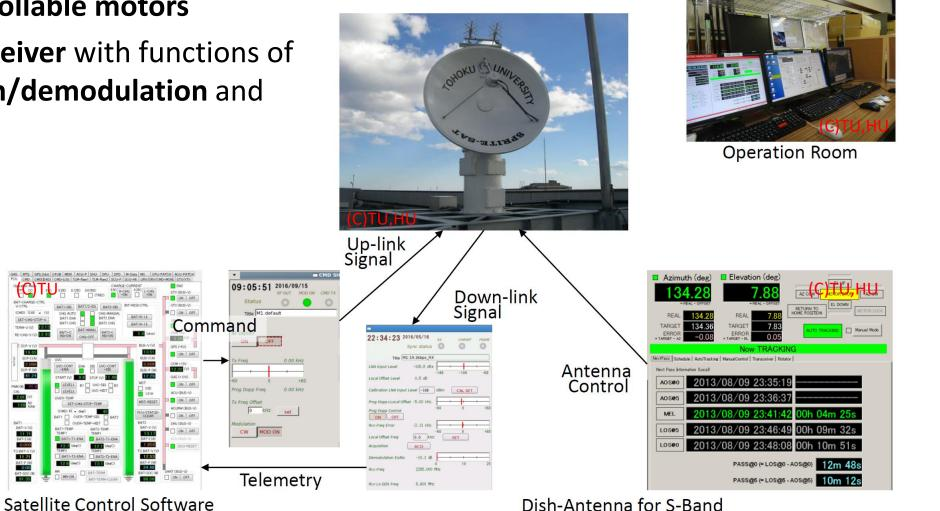


#### Items for Ground Station

- 1. Antenna with controllable motors
- 2. Transmitter and receiver with functions of suitable modulation/demodulation and coding/decoding
- 3. Operation software

Virtual Tour 1:

operation rooms



22

XA WUNISEC 🍰

July 21, 2023



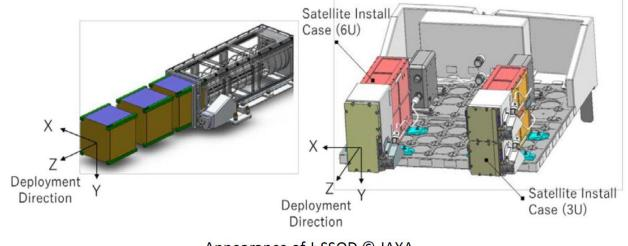




July 21, 2023

#### Satellite Delivery

- Satellite is **delivered** to JAXA several months before the launch.
- CubeSats are assembled into the J-SSOD, deployment container
- After the ceremony, J-SSOD including CubeSats are shipped to launch site for further integration to the cargo spacecraft



Appearance of J-SSOD © JAXA

Reference: JEM Payload Accommodation Handbook – Vol. 8 – (Japanese) <u>https://iss.jaxa.jp/kibouser/library/item/jx-espc\_8d.pdf</u>



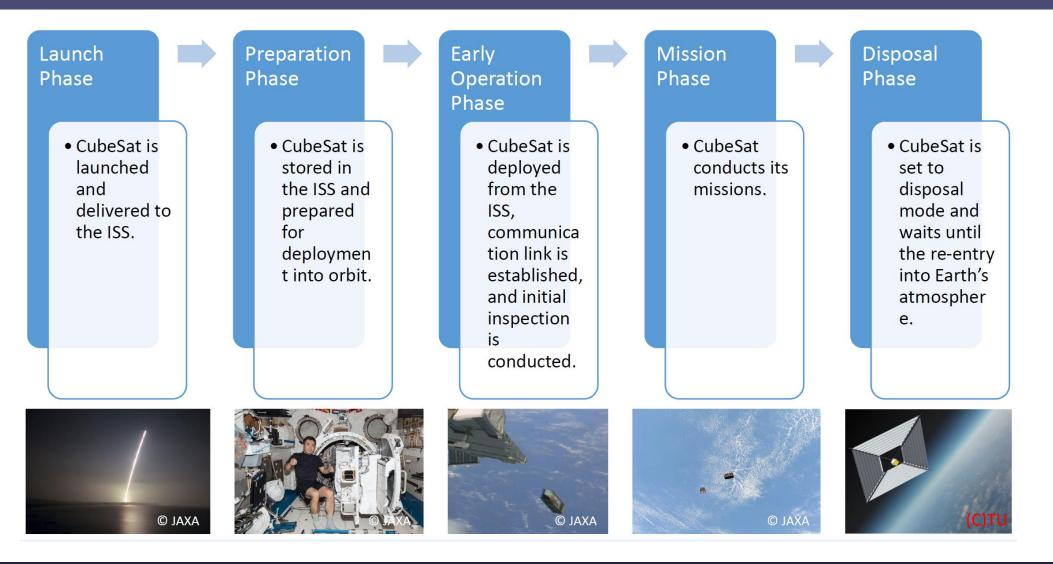


Satellite Delivery to JAXA



July 21, 2023

#### Operational Phase of CubeSat deployed from ISS







#### Launch Phase

1: Cargo spacecraft HTV is launched by launch vehicle H-IIB from the Tanegashima Space Center

- cargo spacecraft Cygnus is also available, this is launched from the US

- 2. HTV approaches and docks to the ISS after several days
- 3. J-SSOD containing CubeSats are handled inside the ISS

[!] CubeSats experience **mechanical vibration** during the launch

[!] **Power supply** for CubeSats **must be turned off** at all times until deployment to space




Launch and Delivery to the ISS © JAXA



### Preparation for Satellite Deployment

- 4: CubeSats are prepared for deployment by **astronauts**
- 5. J-SSOD and deployment palette are **transferred to outside**
- 6. They are attached to the **tip of robotic arm of Kibo**
- 7. Astronaut **triggers the switch** for the deployment




Deployment preparation, and deployment from the ISS  $\ensuremath{\mathbb C}$  JAXA





#### Satellite Deployment





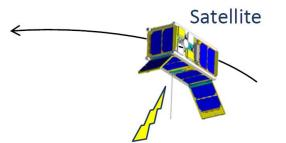
DIWATA-1 (2016, 52.4kg)

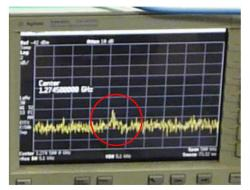


#### July 21, 2023

#### **First Contacts**

- 8. CubeSats **automatically start** the functions in space, including **RF transmission**
- 9. We observe **1st signals** from a satellite at the ground station, **most exciting moment**
- 10. Satellite health is checked including normal power generation, battery charge, temperature of components, etc.







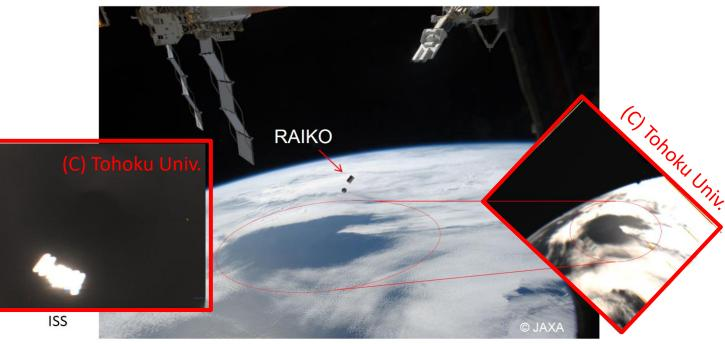






### First Light

- 11. We need to **confirm the successful of command uplink** as well as telemetry receiving.
- a lot of CubeSats had defects in command function
- [!] **be careful of the electrical noise** environment **inside** of satellite
- 12. We send commands of **camera trigger** and **data download**, and check the **1st light images**



Images obtained by CubeSat RAIKO just after the deployment from the ISS

#### 1st light images by RAIKO







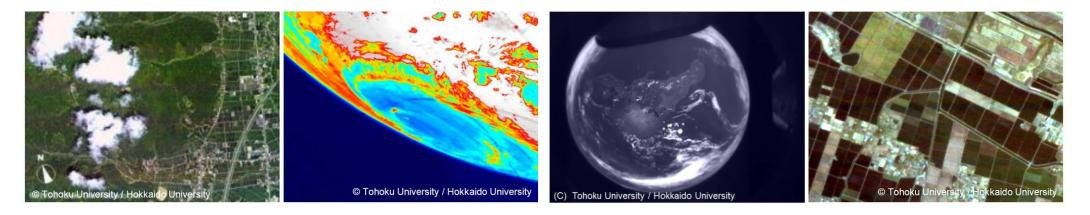


July 21, 2023

#### Upload Commands and Download Status or Image Data



First-light obtained by the mission camera and downlinked to the ground station.



#### July 21, 2023




#### **Realtime Monitor and Command**

- Original software for status decoding and quick commands will be prepared.
- solar power generation (SCP-V, I, P)
- power consumption by bus components (BUS-V, I, P)
- **battery** charge/discharge (BAT-V, I, P) & **temperature** (BAT-T)
- on/off state of each bus component & on/off quick commands

- red alert lamps

- For quick treatment in emergency cases, buttons for real-time quick command will be prepared
- **Command counter** (incremented by single command reception) will be **convenient**.
- => command link cannot be stable any time



## Satellite Control Software



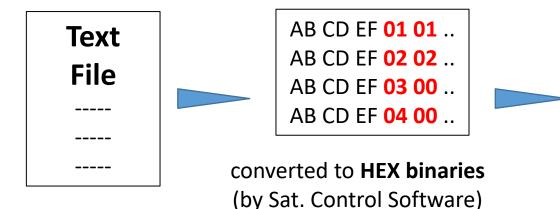
#### Stored Command

- Stored command function is important when we want to execute task in invisible time
- Uploaded commands are not executed instantly but just stored in the on-board memory
- Each command line is including the **specific date** to execute.
- Combination of specific date and waiting time will be convenient for reusability of the procedure

example of stored command definition

0x01 01 #CAM-ON #WAIT=5 #DATE=2021/11/18 09:00:00 UTC 0x02 02 35 0130 #ATT-CONTROL-TO-TARGET(N35,E130) #WAIT=180 0x01 03 #CAM-TAKE-A-PHOTO #WAIT=5 0x01 04 #CAM-OFF #WAIT\_A=5

#SC\_DATE ... specific date to execute the command #SC\_WAIT\_A ... waiting time (sec) after the command execution



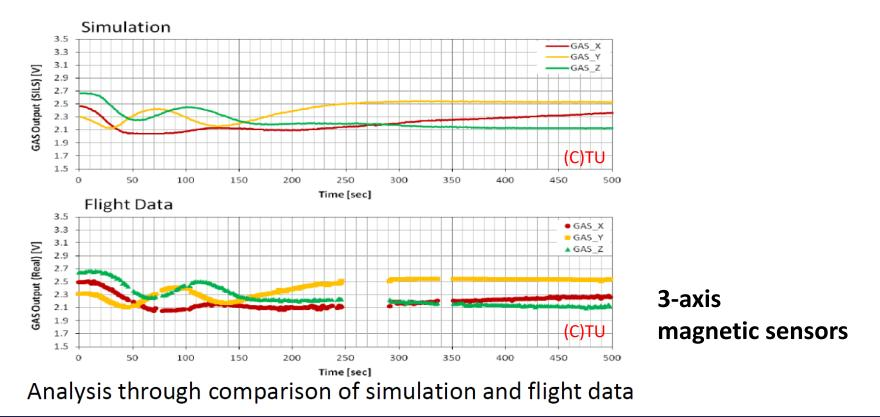


upload to satellite



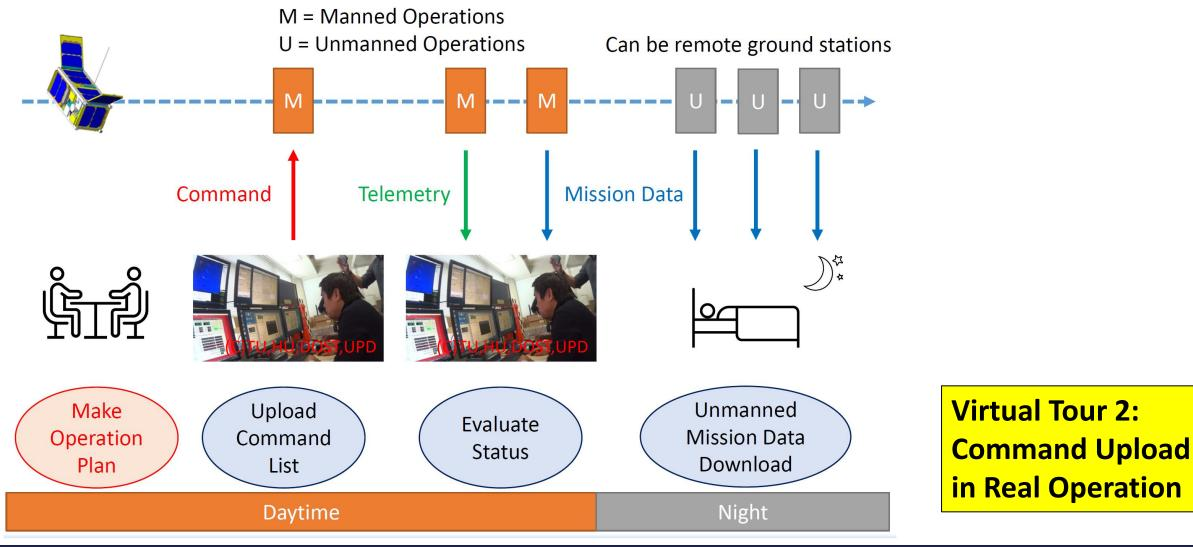
#### Sensor Calibration

- According to the simulation results and actual measurements, software parameters set in on-board computers will be adjusted
- We often mistake the definitions of plus/minus sign, this cannot be avoided





#### **Operation Routine**



#### July 21, 2023

**KiboCUBE Academy** 



36







## 7. Conclusion

July 21, 2023

- CubeSats deployed from the ISS will follow similar orbits as the ISS.
   The orbit has different illumination conditions of the Sun throughout the year.
- Mission duration of a CubeSat depends on the mechanical characteristics, such as mass and size, and the magnitude of solar activity.
- Link budget between the CubeSat and the ground station shall be carefully designed for steady communication in both directions: Up link and Down link.

[!] more important: noise condition inside of satellite must be carefully surveyed and decreased as much as possible. A lot of CubeSats ended in failure by a command link malfunction.

 Thorough mission planning, ground evaluation, stepwise orbit verification, and efficient operation framework are important.





## Thank you very much.

[Disclaimer]

The views and opinions expressed in this presentation are those of the authors and do not necessarily reflect those of the United Nations.